National and District Data

Sel ected indicators of the national economy and banking, agricul tural and business conditions in the Eighth Federal Reserve District

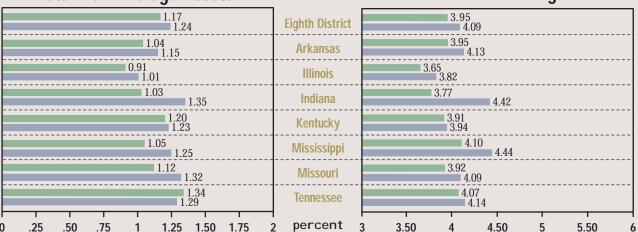
Commercial Bank Performance Ratios

second quarter 2001

U.S. Banks by Asset Size	ALL	\$100 million- \$300 million	less than \$300 million	\$300 million- \$1 billion	less than \$1 billion	\$1billion- \$15 billion	less than \$15 billion	More than \$15 billion
Return on Average Assets*	1.25	1.19	1.11	1.31	1.19	1.35	1.27	1.24
Net Interest Margin*	3.79	4.39	4.37	4.42	4.39	4.32	4.35	3.50
Nonperforming Loan Ratio	1.26	0.92	0.98	0.85	0.93	1.04	0.98	1.42
Loan Loss Reserve Ratio	1.70	1.34	1.35	1.43	1.38	1.88	1.64	1.73

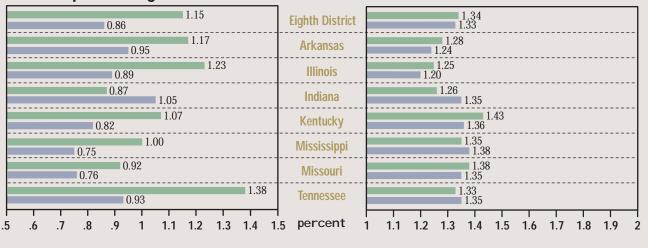
Return on Average Assets*

Net Interest Margin*



Nonperforming Loan Ratio

Loan Loss Reserve Ratio



Second Quarter 2001

Second Quarter 2000

NOTE: Data include only that portion of the state within Eighth District boundaries. SOURCE: FFIEC Reports of Condition and Income for all Insured U.S. Commercial Banks *Annualized data

For additional banking and regional data, visit our web site at: http://www.stls.frb.org/fred/data/regional.html.

Regional Economic Indicators

Nonfarm Employment Growth

year-over-year percent change

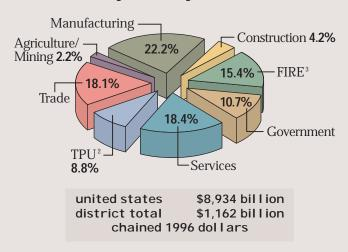
	second quarter 2001								
	•	Goods F	Producing	Service Producing					
	total	mfg	cons ¹	govt	tpu²	fire ³	services	trade	
United States	0.5%	-3.4%	3.1%	-0.7%	1.7%	1.1%	1.7%	1.0%	
Arkansas	0.4	-4.0	6.1	0.5	0.9	0.5	1.9	1.5	
Illinois	0.2	-2.4	5.7	-0.9	1.8	0.7	1.0	0.1	
Indiana	-0.6	-3.7	0.4	-0.3	0.1	-0.3	1.5	-0.6	
Kentucky	0.9	-3.4	-0.6	1.5	-1.4	-0.1	3.6	1.8	
Mississippi	-1.0	-7.1	-3.1	2.5	-1.0	-2.3	0.7	0.1	
Missouri	-0.2	-4.5	1.6	0.5	1.8	2.3	0.6	-0.3	
Tennessee	0.9	-3.7	2.9	0.3	2.4	-0.1	2.8	2.1	

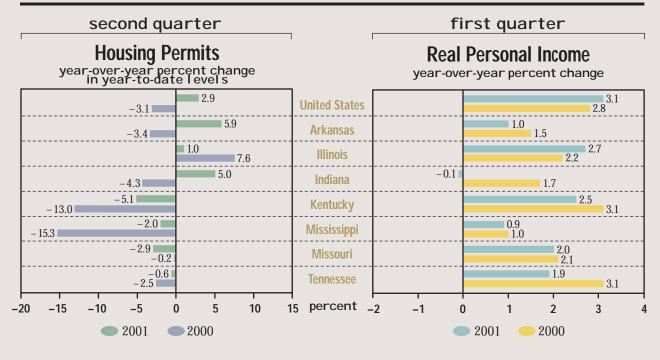
Unemployment Rates

percent

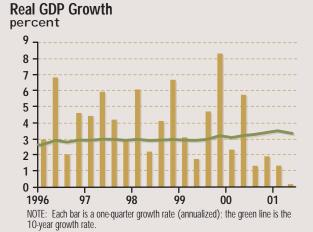
	11/2001	I/2001	11/2000	
United States	4.5%	4.2%	4.0%	
Arkansas	4.7	4.3	4.6	
Illinois	5.3	5.0	4.3	
Indiana	3.3	3.1	3.5	
Kentucky	4.4	4.1	4.1	
Mississippi	4.8	5.0	6.0	
Missouri	4.0	3.8	3.4	
Tennessee	4.2	4.2	3.9	

District Real Gross State Product by Industry—1999

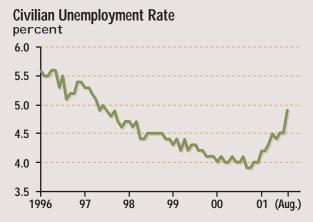




Major Macroeconomic Indicators









Farm Sector Indicators

