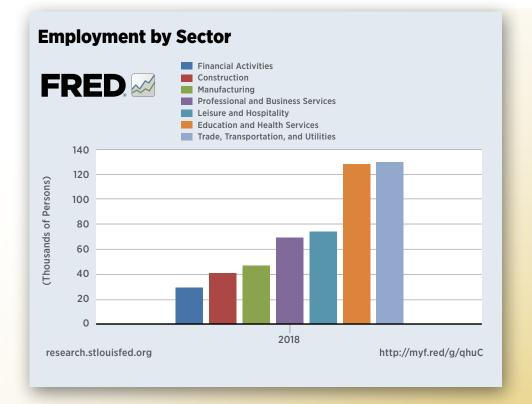
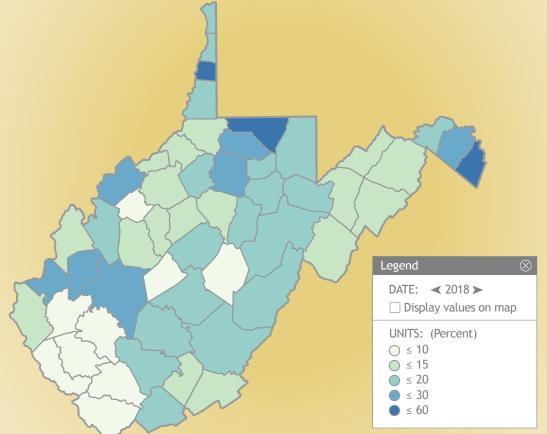
# Keyeconomic West Virginia



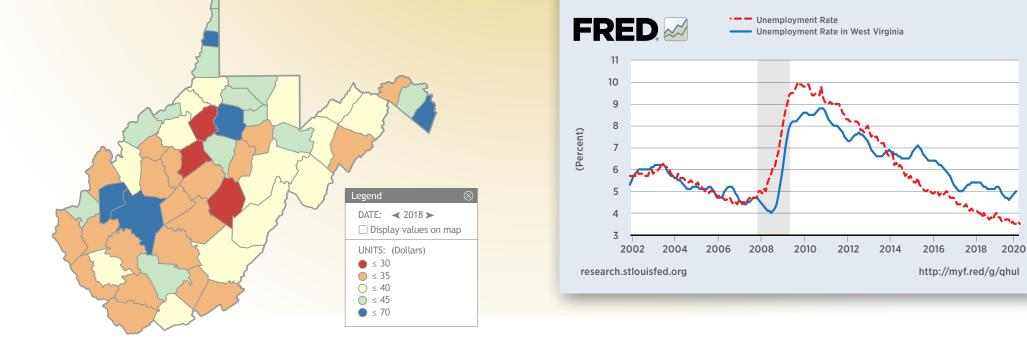
#### Average Weekly Earnings by Sector Financial Activities Construction FRED 📈 Manufacturing Professional and Business Services Leisure and Hospitality Education and Health Services Trade, Transportation, and Utilities 1,200 1,000 (Dollars per Week) 800 600 400 200 0 2018 research.stlouisfed.org

### **Bachelor's Degree or Higher 5-year Estimate**



#### Per Capita Personal Income by County

#### Unemployment Rates USA, West Virginia



EE16-52098 3/20

## Get Your Own:



econlowdown<sup>®</sup>

http://myf.red/g/qhuO

click teach engage

https://www.stlouisfed.org/education/key-economic-data-by-state

