

The Tapering Debate

CENTRAL

to

AMERICA'S
ECONOMY"

James Bullard

President and CEO, FRB-St. Louis

2013 Municipal Finance Conference
2 August 2013
Boston, Massachusetts

Introduction

This talk

- In June, Chairman Bernanke was authorized by the FOMC to discuss a roadmap for a possible reduction in the pace of asset purchases by the Fed.
 - This is often referred to as "tapering" asset purchases.
- The Chairman emphasized an approach that depends on economic conditions, but that could begin in the fall of this year.
- What types of arguments might be made for or against tapering?
- In this talk, I will provide some of my own views on the debate without pre-judging its conclusion.

Recent Developments

The components of current policy

- Current U.S. monetary policy has three components: The policy rate, forward guidance, and asset purchases.
- The policy rate itself has been near zero since December 2008 and remains there today.
- There are two "unconventional" aspects to policy:
 - Forward guidance is a promise to keep the policy rate near zero at least until unemployment falls below 6.5 percent or inflation rises above 2.5 percent.
 - Asset purchases of Treasuries and MBS are continuing at \$85 billion per month until there is substantial improvement in the labor market.

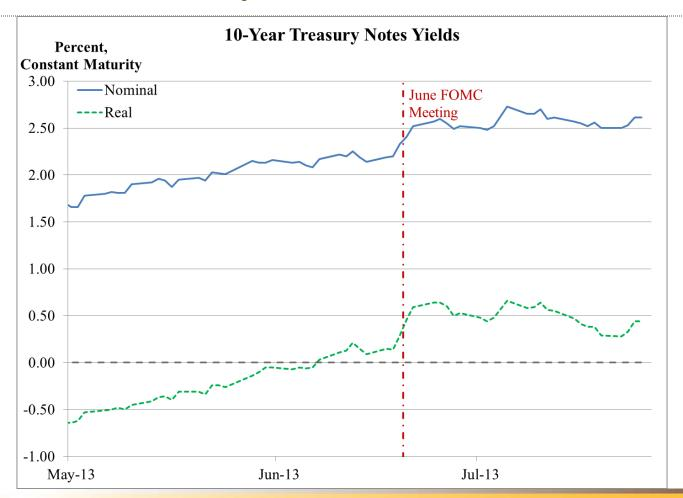
A separation principle

- The Chairman has emphasized that any decision on the asset purchase program is conceptually separate from any decision concerning the policy rate.
- In particular, a decision to reduce the pace of asset purchases does not change the nature of the Committee's commitment to keep the policy rate near zero.

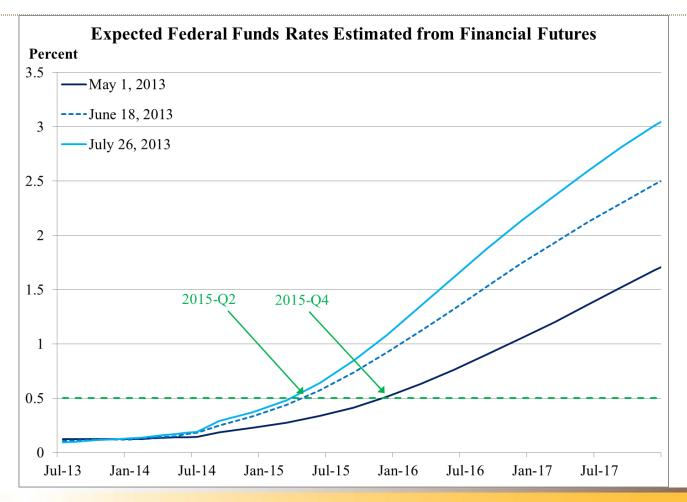
The June FOMC meeting

- At the June FOMC meeting, the Committee authorized Chairman Bernanke to discuss possible plans for reducing the pace of asset purchases.
 - The so-called "tapering of QE."
- The financial market reaction was substantial, even though the Committee did not actually change any policy settings at that point or at its recently-concluded July meeting.

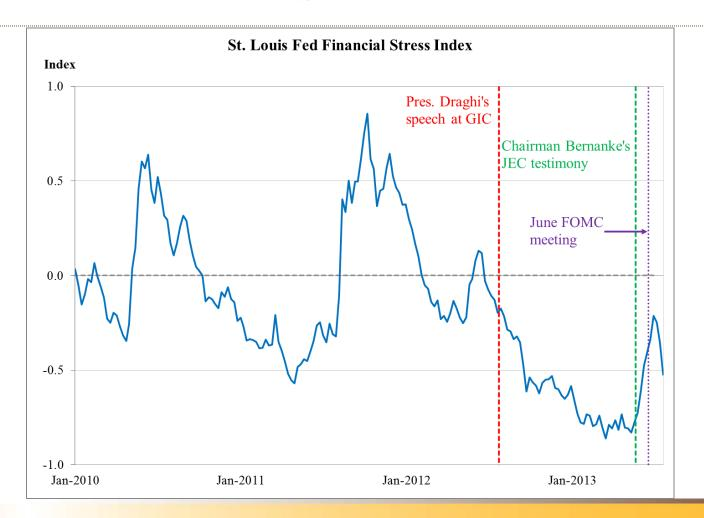
Nominal and real yields



The expected policy rate path



St. Louis Fed Financial Stress Index



Tapering: Pros and cons

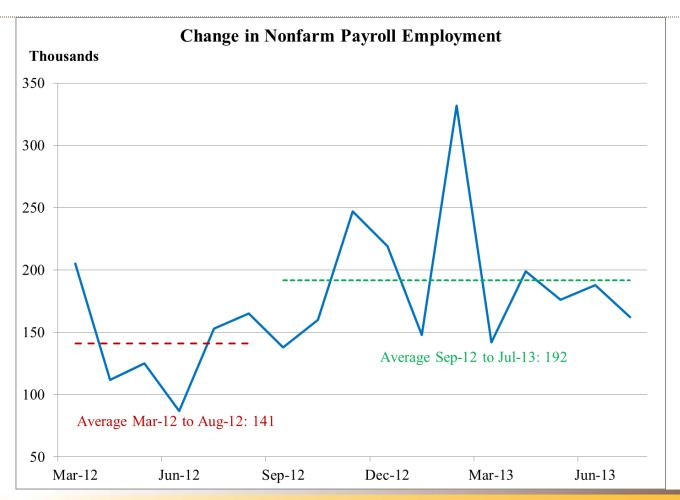
- In this talk, I will provide some of my views on how four areas of macroeconomic performance might be interpreted with respect to tapering:
 - Labor market performance
 - Growth
 - The large balance sheet of the Fed
 - Inflation
- I will conclude by suggesting that the Committee needs to see more data on macroeconomic performance for the second half of 2013 before making a judgment on this matter.

Labor Market Performance

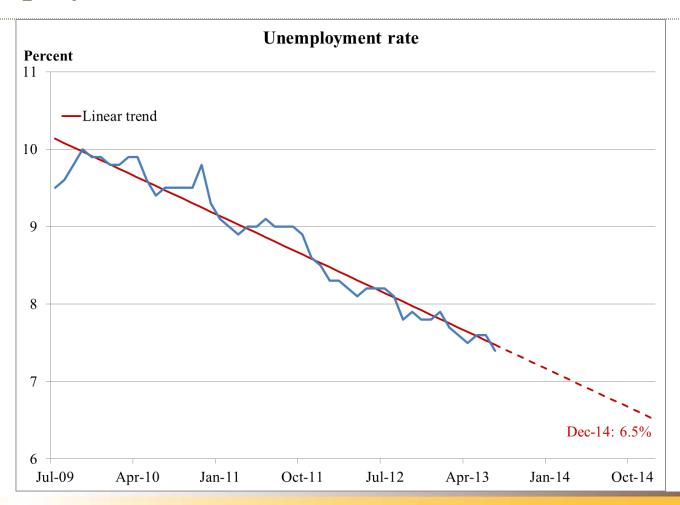
Labor market performance

- When the Committee adopted QE3 last September, the stated criterion for the program was substantial improvement in labor market performance.
- By some key measures, labor markets have indeed improved since last September.
 - Unemployment is lower.
 - Payroll employment growth has generally been strong.
- But other measures suggest otherwise.

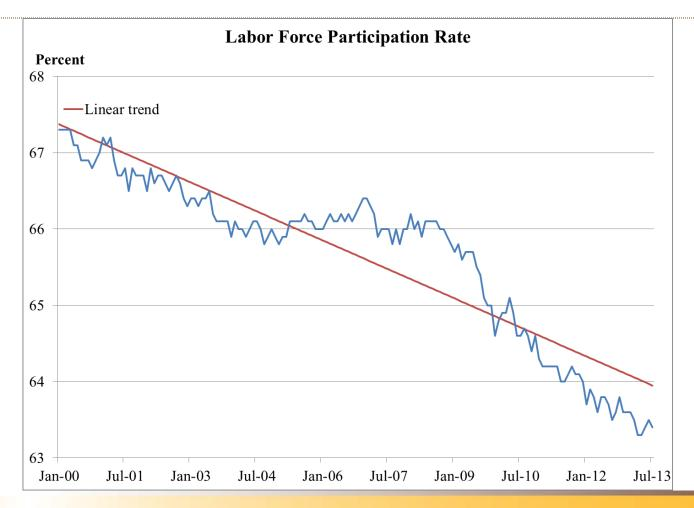
Nonfarm payroll employment



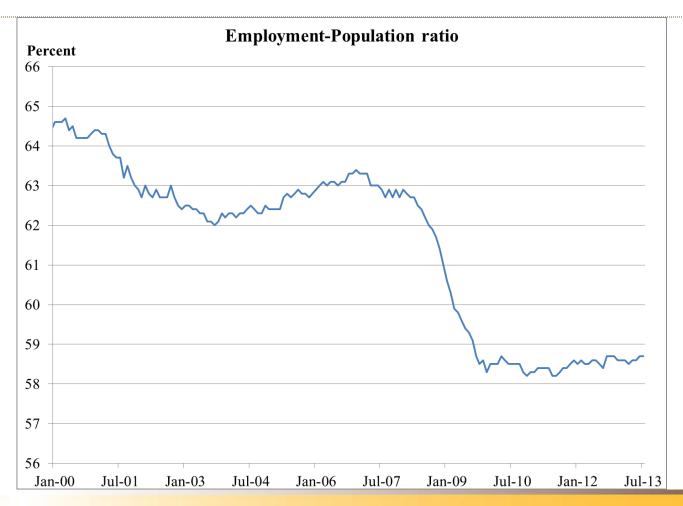
Unemployment rate



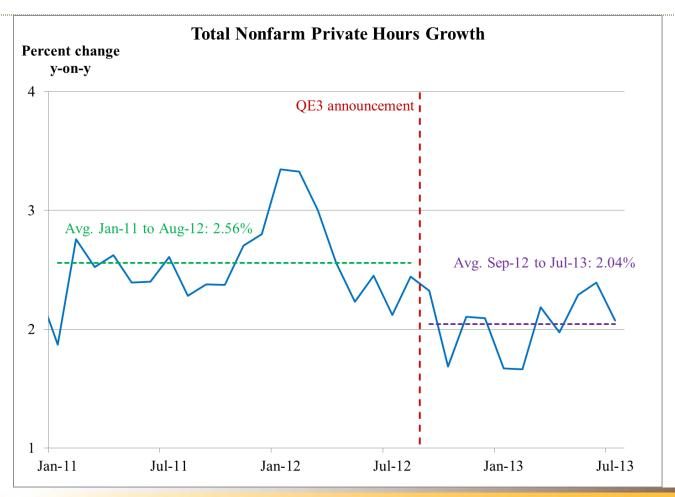
Labor force participation rate



Employment-population ratio



Growth in total nonfarm private hours



A key labor market issue for the tapering debate

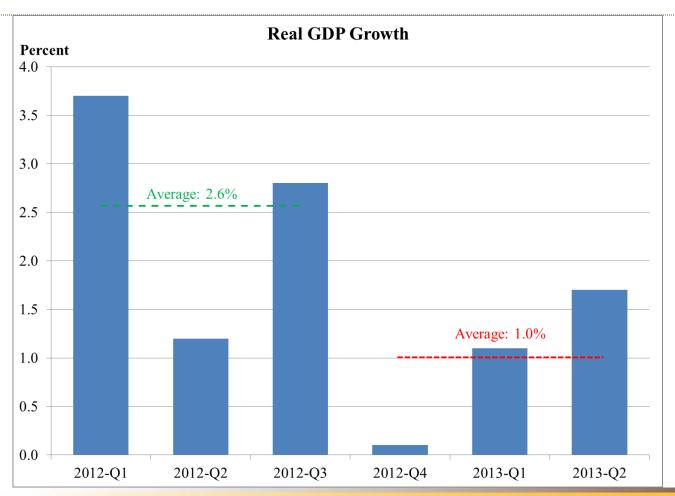
- Should the Committee focus attention primarily on nonfarm payrolls and unemployment, or should the Committee consider a wider range of labor market indicators?
 - If the former, then labor markets have clearly improved since September 2012.
 - If the latter, then labor markets may be judged to remain weak, but the criterion for labor market improvement would be considerably muddied.

Growth in Real GDP

Growth in real GDP

- A standard variable for the assessment of U.S.
 macroeconomic performance is growth in real GDP.
- Normally, the Committee would not remove accommodation if real GDP growth was viewed as weak.
- Recent real GDP growth has in fact been weak.
- The Committee may still wish to remove accommodation, however, if future growth is expected to be strong.

Real GDP growth



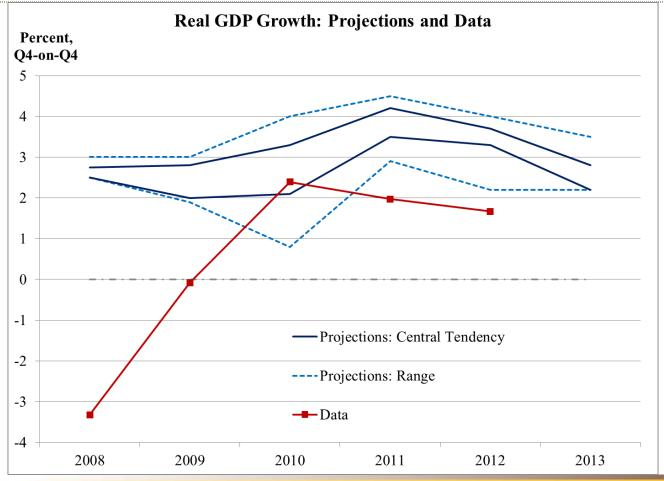
The case for optimism

- The case for an optimistic view of future U.S. macroeconomic performance is simple.
- In a nutshell, many, but not all, of the factors slowing the U.S. economy down are waning.
 - Real estate markets are improving, equity markets have rallied, the European sovereign debt crisis remains subdued for now, U.S. fiscal brinksmanship has been less of a problem, and household deleveraging is further along.

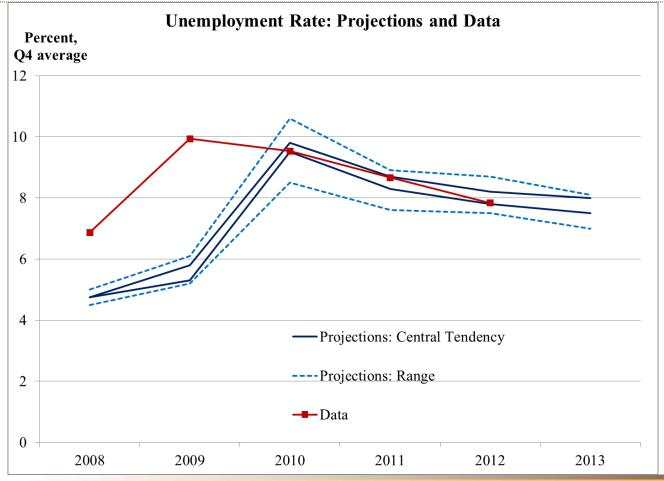
The problem with optimism

- I have been optimistic in my own forecasts for the U.S. economy over the last several years.
- In part, this is because empirical models suggest that, with the current configuration of data and policy settings, rapid growth lies just ahead.
- I have tempered these forecasts with an explicit recognition that economies tend to grow more slowly following a financial crisis.
- Still, I have generally been too optimistic.
- Given this experience, I think caution is warranted in taking policy action based on forecasts alone.

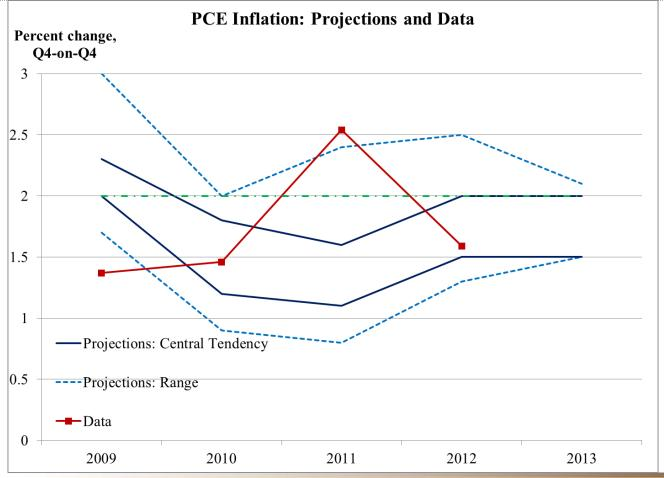
Forecast errors: real GDP growth



Forecast errors: unemployment

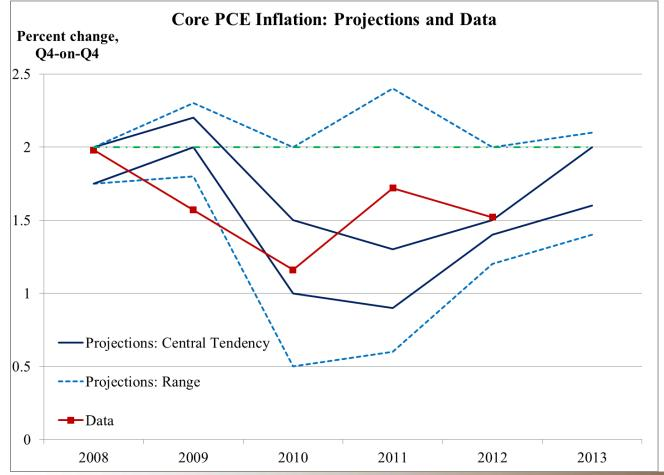


Forecast errors: PCE inflation



Source: Federal Reserve Board. Economic projections of Federal Reserve Governors and Reserve Bank presidents in the Monetary Policy Report to the Congress from the previous July.

Forecast errors: core PCE inflation



Source: Federal Reserve Board. Economic projections of Federal Reserve Governors and Reserve Bank presidents in the Monetary Policy Report to the Congress from the previous July.

A key growth issue for the tapering debate

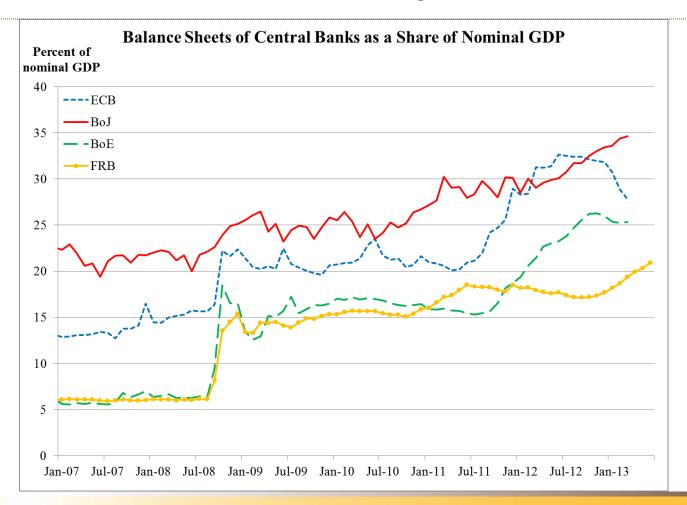
- Should the Committee focus attention primarily on recent growth performance, or on future projected growth?
 - If the former, then growth has clearly been weak in recent quarters.
 - If the latter, then growth may be judged to be improving, but forecasting performance for this variable has been poor over the last several years.

The Size of the Fed's Balance Sheet

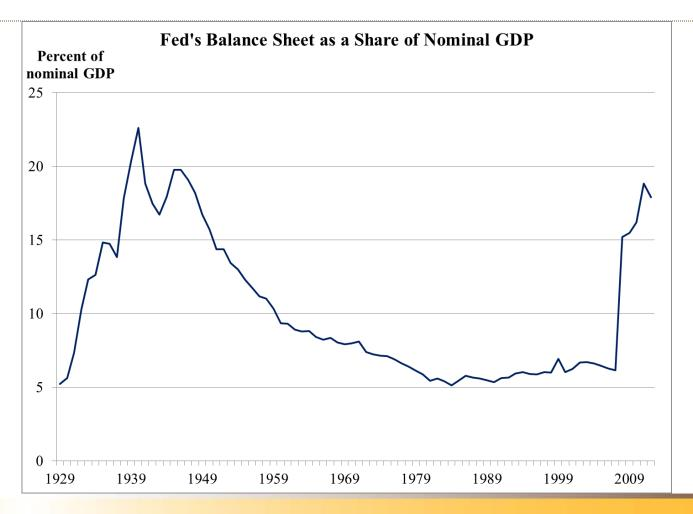
The size of the Fed's balance sheet

- The Fed's balance sheet is large by the standards of the last several decades.
- The large balance sheet has been viewed as posing risks to the Committee's exit from unconventional policy.
- However, the balance sheet is not particularly large when scaled by GDP and compared to other major central banks, or when compared to historical data on the Fed's balance sheet.

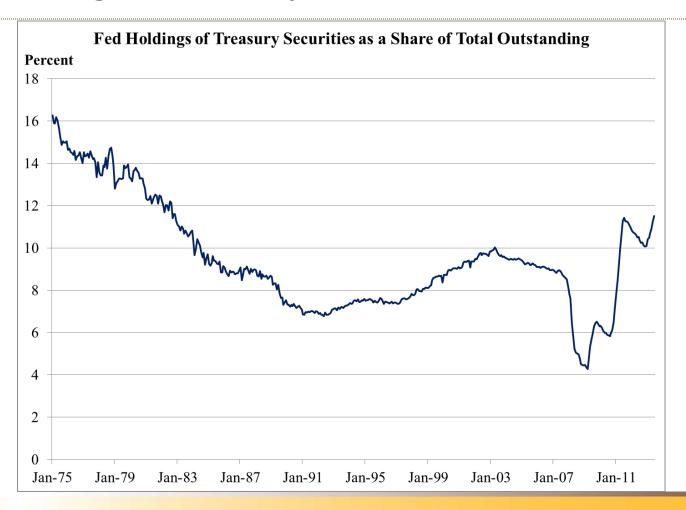
Balance sheet: Fed and other major central banks



Fed's balance sheet relative to GDP



Fed holdings of Treasury securities



A key balance sheet issue for tapering

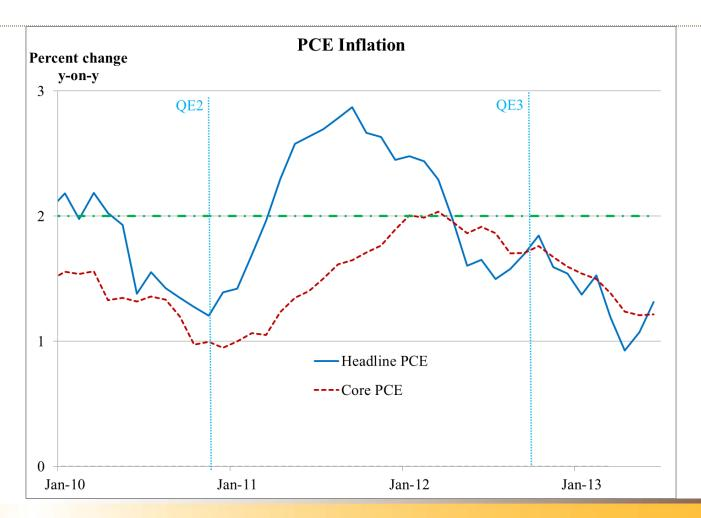
- Should the Committee be more concerned about its exit strategy when the size of the balance sheet relative to GDP is 30 percent versus 20 percent?
 - If yes, then balance sheet size may be judged a constraint at some point in the future.
 - If no, then exit is equally difficult if the balance sheet is 30 percent or 20 percent of GDP, and the Committee need not view balance sheet size as a constraint going forward.

Inflation

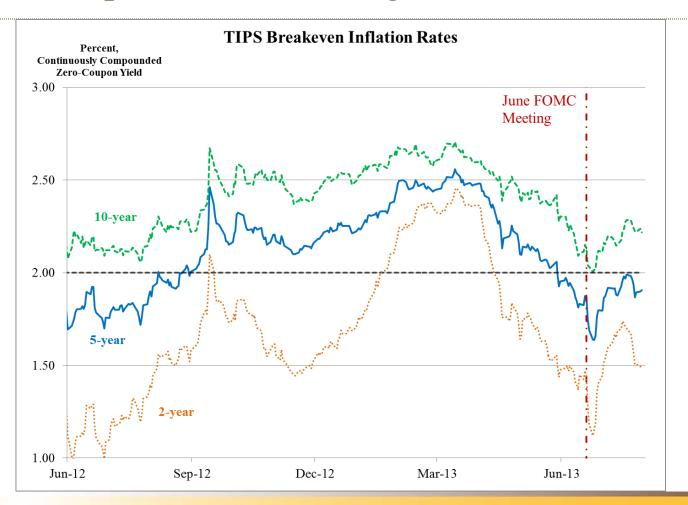
Recent inflation developments

- The Committee would not normally remove policy accommodation in an environment where inflation is below target and is projected to remain there.
- Current inflation is low.
- On balance, inflation expectations have declined since March.

PCE inflation



Inflation expectations declining since March



Why has inflation been low?

- We do not have a good explanation, so we should be careful.
- One sketch of a theory:
 - Commodity prices globally have been soft over the last year.
 - This may be due in part to the recession in Europe, coupled with slower-than-expected growth in China.
 - This may have fed through to core inflation in the U.S.
- Core PCE inflation near 1 percent measured from a year earlier is near the lower edge of acceptable outcomes.

A key inflation issue for the tapering debate

- Will current low levels of PCE inflation naturally move up toward 2 percent in the coming months and quarters?
 - If yes, then current low inflation readings are an aberration and the Committee can reduce the pace of asset purchases without worrying about pushing inflation even further below target.
 - If no, then inflation may be pushed even lower by a decision to taper and hence the risk of deflation may increase.

Conclusions

Conclusions

- I have suggested some key questions for the tapering debate in the following areas: Labor market performance, growth, balance sheet size, and inflation.
- Most of these questions can be better addressed once we see additional macroeconomic data from the second half of 2013.
- In particular, it is important to wait to see if better macroeconomic outcomes materialize in the months and quarters ahead.



CENTRAL

to

AMERICA'S
ECONOMY**

Federal Reserve Bank of St. Louis stlouisfed.org

Federal Reserve Economic Data (FRED) research.stlouisfed.org/fred2/

James Bullard research.stlouisfed.org/econ/bullard/